# Medicare-subsidised mental health-specific services

Medicare-subsidised mental health-specific services are provided by psychiatrists, general practitioners (GPs), psychologists and other allied health professionals. The services described here are provided in a range of settings—for example, hospitals, consulting rooms, home visits and online videoconferencing—as defined in the Medicare Benefits Schedule (MBS). Information is presented on both patient and service provider characteristics and is limited to MBS-subsidised services only. These data relate only to mental health services that are claimed under specific mental health care MBS item numbers, which is a sub-component of GP mental health-related activity. Therefore, the reported number of patients who receive mental health related services is likely to be an underestimate of total mental health care activity. It is unclear how many additional people receive GP mental health-related care that is billed as a consultation against generic GP MBS item numbers. For further information on the MBS data, refer to the data source section on this website.

#### **Data downloads**

<xls link>Medicare-subsidised mental health-specific services

<pdf link>Medicare-subsidised mental health-specific services

Data presented covers the time period 1984–85 to 2018–19. This section was last updated in January 2020.

# **Key points**

**2.7 million Australians** received Medicare-subsidised mental health-specific services in 2018–19.

**10.6%** of Australians received Medicare-subsidised mental health-specific services in 2018–19, an increase from **5.7%** in 2008–09.

**12.6%** of Australian females accessed Medicare-subsidised mental health-specific services compared to **8.5%** of Australian males in 2018–19.

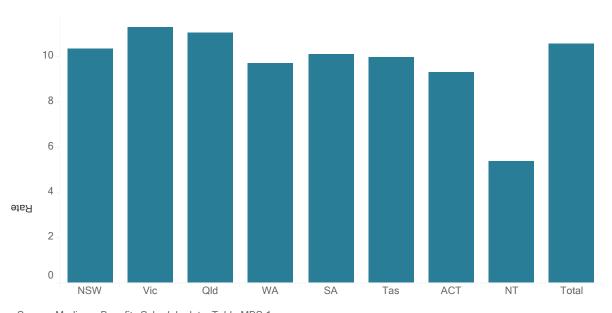
**12.1 million** Medicare-subsidised mental health-specific services were provided by psychiatrists, GPs, psychologists and other allied health professionals in 2018–19.

**Psychologists** (including clinical psychologists) provided the most Medicare-subsidised mental health-specific services during 2018–19.

## **People receiving services**

In 2018–19, 2.7 million Australians (10.6% of the population) received Medicare-subsidised mental health-specific services. Victoria had the highest proportion of the population receiving services (11.3% of the Victorian population) and the Northern Territory had the lowest (5.4% of the Northern Territory population) (Figure MBS.1).

Figure MBS.1. Proportion of population receiving Medicare-subsidised mental health-specific services, by states and territories, 2018-19

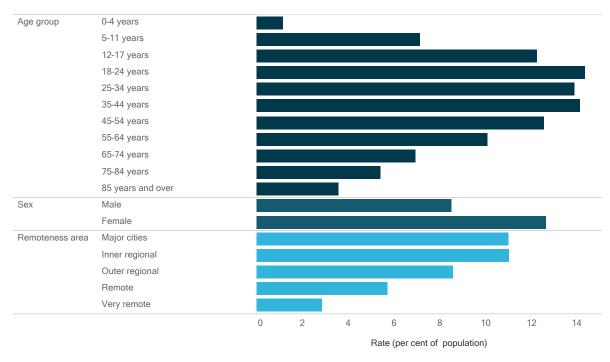


Source: Medicare Benefits Schedule data; Table MBS.1.

www.aihw.gov.au/mhsa

The highest proportion of people receiving Medicare-subsidised mental health-specific services were aged 18–24 years (14.4% of Australians in this age group), followed by 35–44 years (14.1%) and 25–34 years (13.9%), while the lowest proportion of people were aged 0–4 years (1.1%) (Figure MBS.2). A higher proportion of females (12.6% of the female population) accessed services compared with males (8.5%). The proportion of the Australian population receiving services varied according to the remoteness area of patient's residence. The proportion of people receiving services was the same for *Major cities* and *Inner regional* areas (11.0%), whilst the proportion of patients receiving services decreased with increasing remoteness to 2.9% of people living in *Very remote* areas.

Figure MBS.2. Proportion of population receiving Medicare-subsidised mental health-specific services, by demographic group, 2018-19



Source: Medicare Benefits Schedule data; Table MBS.2.

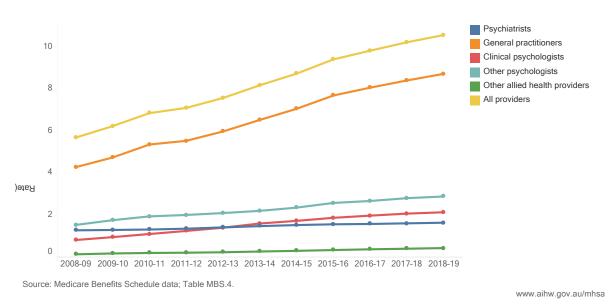
www.aihw.gov.au/mhsa

In 2018–19, 8.7% of the Australian population received Medicare-subsidised mental healthspecific services from a general practitioner (GP); 1.6% received services from a psychiatrist; 2.1% received Psychological Therapy Services from a clinical psychologist; 2.9% received psychology services other than Psychological Therapy Services, from a psychologist (clinical psychologist or other psychologist); and 0.4% received services from other allied health professionals, noting that an individual may receive services from more than one provider type. The number of people reported here as receiving services from GPs is limited to services billed against mental health-specific MBS item numbers, which is a sub-component of GP mental health-related activity. It is unclear how many additional people receive GP mental health-related care that is billed as a consultation against generic GP MBS item numbers; however, the results of the 2015–16 the Bettering the Evaluation and Care of Health (BEACH) survey suggest that this number is likely to be substantial. The BEACH survey estimated that, in 2015–16, 12.4% (18 million encounters or 749.9 encounters per 1,000 population) of all GP encounters were mental-health related. In the same year about 3.2 million (or 135.5 services per 1,000 population) Medicare-subsidised mental health-specific services were provided. Further information can be found in the General practice section.

#### Over time

The number of people receiving Medicare-subsidised mental health-specific services increased from 1.2 million (5.7% of Australians) in 2008–09 to 2.7 million (10.6% of Australians) in 2018–19. The percentage of Australians receiving services from psychiatrists was 1.3% in 2008–09 increasing to 1.6% in 2018–19, GPs 4.3% to 8.7%, clinical psychologists involving Psychological Therapy Services 0.8% to 2.1%, clinical psychologists (not involving Psychological Therapy Services), and other psychologists 1.5% to 2.9%, and other allied health services 0.1% to 0.4% (Figure MBS.3).

Figure MBS.3. Proportion of Australian population receiving Medicare-subsidised mental health-specific services, by provider type, 2008-09 to 2018-19

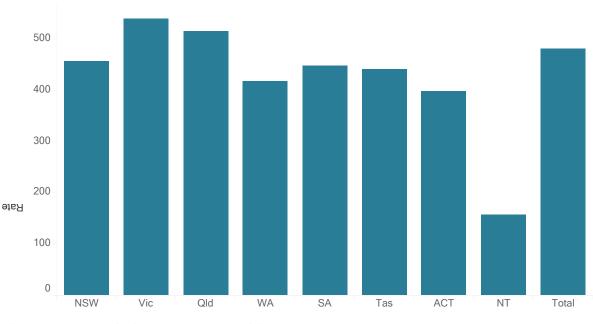


# Mental health-specific services

#### **Services**

There were 12.1 million Medicare-subsidised mental health-specific services provided to 2.7 million Australians in 2018–19. Further details of the characteristics of these services are described below. Victoria (539.7 services per 1,000 state specific population) had the highest rate of services, and Northern Territory (156.4) had the lowest, considerably lower than the national rate (480.8) (Figure MBS.4).

Figure MBS.4. Rate (per 1,000 population) of Medicare-subsidised mental health-specific services, by state and territory, 2018-19



Source: Medicare Benefits Schedule data; Table MBS.8.

www.aihw.gov.au/mhsa

In 2018–19, Australians aged 35–44 years had the highest rate of Medicare-subsidised mental health-specific service use (65.1 services per 100 age specific population); people aged 0–4 years (3.2) had the lowest usage rate. Females had a higher rate of service usage than males (59.3 and 36.6 services per 100 sex specific population, respectively). People living in *Major Cities* had the highest rate of service use (52.1 per 100 remoteness area population), with rates decreasing by remoteness to 8.6 for *Very remote* (Figure MBS.5).

Age group

0-4 years
5-11 years
12-17 years
18-24 years
25-34 years
35-44 years
45-54 years
65-74 years
65-74 years
85 years and over

Figure MBS.5. Rate (per 100 population) of Medicare-subsidised mental health-specific services accessed by patients, by patient demographics, 2018-19

Source: Medicare Benefits Schedule data; Table MBS.10.

Female

Major cities Inner regional Outer regional Remote Very remote

Remoteness area

www.aihw.gov.au/mhsa

60

### Average number of services per patient

In 2018–19, patients in the Northern Territory had the lowest average number of Medicare-subsidised mental health-specific services per patient (2.9), compared with the national average of 4.5 services per patient. All other states and territories averaged between 4.3 and 4.8 services per patient. People aged 55–64 years had the highest average number of services per patient (4.9) among the age groups and patients aged 0–4 years (2.9) had the lowest. Females (4.7) averaged more services per patient than males (4.3).

10

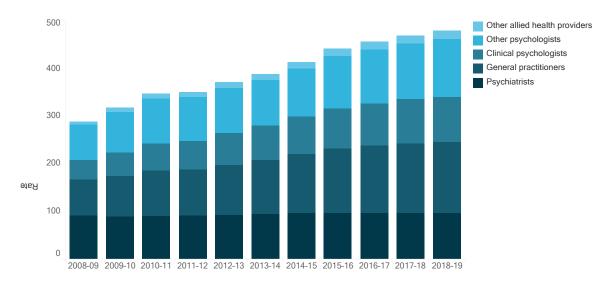
Rate of services (per 100 population)

#### Over time

The total number of Medicare-subsidised mental health specific services increased from 6.2 million in 2008–09 to 12.1 million in 2018–19; an increase from 290.1 services per 1,000 population in 2008–09 to 480.8 in 2018–19 (Figure MBS.6). The increase in the rate of services was mostly due to increases in services provided by GPs (increase of 2.1 million from 2008–09 to 2018–19), followed by Psychological Therapy Services involving clinical psychologists (1.5 million), and other psychology services involving clinical psychologists and other psychologists (1.4 million). There was only a marginal increase in the rate of Medicare-subsidised mental health specific services delivered by psychiatrists; for all other providers there were increases in the rate of services delivered in recent years. The number of patients per provider has increased over time while the number of services per patient has fallen. Further information

on the new items that were added under the Better Access to Psychiatrists, Psychologists and General Practitioners through the MBS (Better Access) initiative in 2006–07 can be found in the data source section.

Figure MBS.6. Rate (per 1,000 population) of Medicare-subsidised mental health-specific services, by provider type, 2008-09 to 2018-19



#### Data source

#### **Medicare Benefits Schedule data**

The MBS data presented relate to services provided on a fee-for-service basis for which MBS benefits were paid. The year is determined from the date the service was processed by Medicare, rather than the date the service was provided. Patient counts for demographic characteristics (e.g. sex, age, postcode etc.) are derived from the last service processed in the reference period.

The Department of Human Services collects data on the activity of all persons making claims through the Medicare Benefits Scheme and provides this information to the Department of Health. Information collected includes the type of service provided (MBS item number) and the benefit paid by Medicare for the service. The item numbers and benefits paid by Medicare are based on the Medicare benefits schedule book (DoH 2019). Services that are not included in the MBS are not included in the data. The table below lists all MBS items that have been defined as mental health-specific.

#### Data Source MBS.1: Medicare-subsidised mental health-specific items

| Provider type | Item group                              | MBS Group<br>& Subgroup | MBS item numbers  |
|---------------|---|-------------------------|---|
| Psychiatrists | Initial consultation new patient        | Group A8                | 296, 297, 299   |
|               | Patient attendances—<br>consulting room | Group A8                | 291, 293, 300, 302, 304, 306, 308, 310, 312, 314, 316, 318, 319 |
|               | Patient attendances—<br>hospital        | Group A8                | 320, 322, 324, 326, 328   |
|               | Patient attendances—other locations     | Group A8                | 330, 332, 334, 336, 338   |
|               | Group psychotherapy                     | Group A8                | 342, 344, 346   |
|               | Interview with non-patient              | Group A8                | 348, 350, 352   |

|               | Telepsychiatry            | Group A8    | 288, 353, 355, 356, 357, 358,     |
|---------------|---------------------------|-------------|-----------------------------------|
|               |                           |             | 359, 361, 364, 366, 367, 369, 370 |
|               |                           |             | 370                               |
|               | Case conferencing         | Group A15   | 855, 857, 858, 861, 864, 866      |
|               | Electroconvulsive therapy | Group T1    | 14224                             |
|               |                           | Subgroup 13 |                                   |
|               | Referred consultation for | Group A8    | 289                               |
|               | assessment, diagnosis and |             |                                   |
|               | development of a treatmer | nt          |                                   |
|               | and management plan for   |             |                                   |
|               | autism or any other       |             |                                   |
|               | pervasive developmental   |             |                                   |
|               | disorder (PDD)            |             |                                   |
| General       | GP Mental Health          | Group A20   | 281, 282, 2710(a), 2715,          |
| practitioners | Treatment Plan—           | Subgroup 1  | 2717                              |
|               | accredited                |             |                                   |
|               | GP Mental Health          | Group A20   | 272, 276, 2700, 2701,             |
|               | Treatment Plan—non-       | Subgroup 1  | 2702(a)                           |
|               | accredited                |             |                                   |
|               | GP Mental Health          | Group A20   | 277, 279, 894, 896, 898,          |
|               | Treatment                 | Subgroup 1  | 2121, 2150, 2196, 2712,           |
|               | —other                    |             | 2713, 2719(a)                     |
|               | Focussed Psychological    | Group A20   | 283, 285, 286, 287, 371, 372,     |
|               | Strategies                | Subgroup 2  | 2721, 2723, 2725, 2727,           |
|               |                           |             | 2729, 2731                        |
|               | Family Group Therapy      | Group A6    | 170, 171, 172, 221, 222, 223      |
|               | Electroconvulsive therapy | Group T10   | 20104                             |
|               | 3 Step Mental Health      | Group A18   | 2574, 2575, 2577, 2578            |
|               | Process                   | Subgroup 4  |                                   |
|               | —general practitioner(a)  |             |                                   |

|  | 3 Step Mental Health Process —other medical practitioner(a)                                | Group A19<br>Subgroup 4 | 2704, 2705, 2707, 2708                                       |
|--|--|-------------------------|--|
| Clinical psychologists                         | S Psychological Therapy<br>Services  | Group M6                | 80000, 80001, 80005,<br>80010, 80011, 80015,<br>80020, 80021 |
| Psychologists including clinical psychologists | Enhanced Primary Care  | Group M3                | 10968  |
|  | Focussed Psychological<br>Strategies (Allied Mental<br>Health)                             | Group M7                | 80100, 80101, 80105,<br>80110, 80111, 80115,<br>80120, 80121 |
|  | Assessment and treatment of PDD  | Group A10               | 82000, 82015   |
|  | Follow-up allied health<br>service for Indigenous<br>Australians                           | Group M11               | 81355  |
| Other allied health providers                  | Enhanced Primary Care —mental health worker  | Group M3                | 10956  |
|  | Focussed Psychological<br>Strategies (Allied Mental<br>Health)—occupational<br>therapist   | Group M7                | 80125, 80126, 80130,<br>80135, 80136, 80140,<br>80145, 80146 |
|  | Focussed Psychological<br>Strategies (Allied Mental<br>Health)—social worker               | Group M7                | 80150, 80151, 80155,<br>80160, 80161, 80165,<br>80170, 80171 |
|  | Follow-up allied health<br>services for Indigenous<br>Australians— mental health<br>worker | Group M11               | 81325  |

<sup>(</sup>a) Item discontinued.

<sup>(</sup>b) Item numbers have differing implementation and discontinuation dates. Details are available in the *Medicare Benefits Schedule books*.

### **Provider type important notes:**

- General practitioners includes services provided by Medical practitioners, including General practitioners, but excluding specialists or consultant physicians.
- Clinical psychologist includes item numbers that can only be claimed by eligible Clinical psychologists.
- Other psychologist includes item numbers that can be claimed by any eligible
  psychologist, clinical and other. The proportion of activity claimed against these items
  by Clinical psychologists has not been estimated in the presented data. That is, the
  services rendered by Clinical psychologists will be present in both the Clinical
  psychologist and Other psychologist categories.

#### Psychiatrist items—pre 1996

Restructuring of Group A8 items occurred as of 1 November 1996. Item numbers 134, 136, 138, 140 and 142 were discontinued as of 31 Oct 1996. Historical Psychiatrist data includes services claimed against these item numbers.

#### References

DoH (Department of Health) 2019. Medicare Benefits Schedule Book, effective 14 September 2019. Viewed on 14 September 2019.

<a href="http://www.mbsonline.gov.au/internet/mbsonline/publishing.nsf/Content/downloads">http://www.mbsonline.gov.au/internet/mbsonline/publishing.nsf/Content/downloads</a>

# **Key concepts**

### Medicare-subsidised mental health-specific services

Key Concept Description

Medicare-subsidised Medicare-subsidised general practitioner (GP) services are general practitioner services provided by medical practitioners who are vocationally

#### (GP) services

registered under Section 3F of the Health Insurance Act 1973, or are Fellows of the Royal Australian College of General Practitioners or Fellows of the Australian College of Rural and Remote Medicine and meet the requirements for the relevant Quality Assurance and Continuing Medical Education program or trainees for vocational registration (DoH 2019: 18). GP mental health services include services provided by medical practitioners, including general practitioners, but excluding psychiatrists (DoH 2019: 107–166, 190, 218, 276-278, 456,82 1219-1223).

# other allied mental health services

Medicare-subsidised Medicare-subsidised other allied mental health services are services provided by other allied mental health professionals such as occupational therapists, social workers and mental health nurses. These services cover focussed psychological strategies—allied mental health (occupational therapist and social worker items) and enhanced primary care—allied health (mental health worker item). Mental health workers include Aboriginal health workers, mental health nurses, occupational therapists and some social workers as well as psychologists. Although some psychologists are covered by this item they cannot be readily separated from the other mental health workers covered, so this item is counted under the heading of other allied mental health services. The data source section lists these item groups and MBS item numbers. For Medicare payments to be made on these items the provider (occupational therapist, social worker or other appropriate provider) must be registered with Medicare Australia as meeting the credentialing requirements for provision of the service (DoH 2019: 1225–1231, 1294–1299, 1314–1315).

Medicare-subsidised Medicare-subsidised psychiatrist services are services provided by **psychiatrist services** a psychiatrist (or, for electroconvulsive therapy, by either a psychiatrist or another medical practitioner together with an anaesthetist) on a fee-for-service basis that are partially or fully funded under the Australian Government's Medicare program. These services cover patient attendances (or consultations) provided in different settings as well as services such as group psychotherapy, telepsychiatry, case conferences and electroconvulsive therapy. These item groups along with the relevant MBS item numbers are listed in the data source section. Note that for items in the range 291 to 370 (MBS Group A8) and 855 to 866 (Case conference—consultant psychiatrist) only medical practitioners who are recognised as psychiatrists for the purposes of the Health Insurance Act 1973 are

eligible to provide services attracting an MBS subsidy (DoH 2019: 69-72, 117-119, 227-237, 260-261, 323, 456).

**Medicare-subsidised Medicare-subsidised psychologist services** are services provided by psychologist services psychologists that are rebatable by Medicare through psychological therapy services, focussed psychological strategies and enhanced primary care items. The data source section lists these item groups with the relevant MBS item numbers. For these items to be eligible for Medicare rebates, the provider must meet the following eligibility requirements and be registered with Medicare Australia.

> Medicare rebates for psychological therapy services are only available for services provided by clinical psychologists who are fully registered in the relevant jurisdiction and are members of, or eligible for membership with, the Australian Psychological Society's College of Clinical Psychologists. Clinical membership is only available for registered psychologists who have completed the standard 4 years of study in psychology and attained an accredited doctorate degree in clinical psychology or master's degree in clinical psychology with 1 year of supervised post-masters clinical psychology experience.

> Medicare rebates for focussed psychological strategies and enhanced primary care are available for services provided by psychologists who are fully registered in the relevant jurisdiction regardless of any specialist clinical training. Registered psychologists must complete the standard 4 years of study in psychology with an additional 2 years of supervised practice, postgraduate coursework or a research degree, and meet any other jurisdiction-specific requirement for registration (DoH 2019: 77-78, 1219-1222, 1288-1291).

**Psychologist (other)** *Clinical psychologist* includes psychological therapy services provided only by clinical psychologists. *Psychologist (other)* includes services provided by both clinical psychologists and other psychologists (DoH 2019: 77-78, 1286-1287, 1225-1231, 1239-1244, 1291-1294, 1305-1308, 1337).