Overnight admitted mental healthrelated care

Some people's mental health care needs may require care in a hospital setting such as a hospital ward, an emergency department or an outpatient clinic. A patient may be admitted to the hospital just for the day, a single overnight stay, or for a number of days. Care that lasts more than one day is referred to as, overnight admitted patient care.

When admitted to a hospital, patients can receive specialised psychiatric care in a psychiatric hospital or in a hospital's psychiatric unit. Patients with mental illness may also be admitted overnight to other areas of the hospital where health care workers may not be specifically trained to care for the mentally ill, such as a drug and alcohol treatment unit. These overnight admissions are classified as being without specialised psychiatric care.

This section presents information on overnight admitted patient mental health-related separations from Australian hospitals. Data are sourced from the National Hospital Morbidity Database (NHMD); a collation of data on admitted patient care in Australian hospitals defined by the Admitted Patient Care National Minimum Data Set (APC NMDS). It is possible for patients to have multiple separations in any given reference period. Further information can be found in the data source section. The statistical measures presented are derived based on episodes of care that ended within a collection period.

Data downloads:

Excel - Overnight admitted mental health-related care 2017–18 tables (xxXLSX)

PDF - Overnight admitted mental health-related care 2017–18 section (xxxKB)

Data coverage includes the time period 2006–07 to 2017–18. This section was last updated in October 2019.

Key points

- **260,250** overnight admitted mental health-related hospital separations occurred in 2017–18, of which **63.6**% included specialised psychiatric care.
- About a third (**36.3**%) of overnight mental health separations with specialised psychiatric care were involuntary admissions.
- Depressive episode (14.8%) and Schizophrenia (14.1%) were the most common diagnoses for overnight mental health separations with specialised psychiatric care.
- Aboriginal and Torres Strait Islander people rates¹ of overnight mental health separations with and without specialised care were about 151 and 117 per 10,000 population respectively, which are respectively about **2.4** and **3.4** times the rates for other patients.
- Over the past decade, the population rate of overnight mental health related hospital separations increased by **1.7**% per year on average.
- For females aged 12–17, the population rate of overnight separations with specialised care has **doubled** between 2006–07 and 2017–18.
- For those aged 85+, the population rate of overnight mental health separations without specialised care has increased by **75.5**%, from 2006–07 to 2017–18.
- For 12–17 year old females, the population rate of overnight mental health separations has consistently been **about 2 to 3 times** the rate for males, throughout 2006–07 to 2017–18.

There were about 4.4 million overnight hospital separations in 2017–18, across the public and private hospital sectors. Of these 260,250 were mental health-related, representing about 1 in 17 (5.9%) of all overnight hospital separations. Almost two thirds of overnight mental health related separations involved specialised psychiatric care (165,452 or 63.6%). About 4 in 5 overnight mental health-related separations occurred in public hospitals (79.0%).

The number of overnight mental health separations increased by 0.8% from the previous year, similarly to non-mental health overnight separations at 0.9%. However across longer time frames, mental health separations have increased more rapidly, with an annual average of 5.1% from 2013–14 to 2017–18, and an annual average of 3.4% across the decade from 2007–08 to 2017–18. In comparison, non-mental health

_

¹ Age standardised

overnight separations increased by annual averages of 2.3% and 2.4% respectively over the same periods.

While the number of overnight mental health separations increased year-on-year, the associated number of patient days declined -21.4% from 4,492,549 to 3,530,189. This decline was attributable to a -28.2% decline in the public hospital sector. In contrast, the private hospital sector saw a 5.1% year-on-year increase in patient days associated with mental health separations. Furthermore, patient days associated with non-mental health separations did not change substantially year-on-year.

The large decline in patient days associated with public hospital mental health related separations from 2016–17 to 2017–18 followed large increases from 2014–15 to 2015–16 and 2015–16 to 2016–17. These fluctuations are likely to be related to the introduction of the Mental health care type from 1 July 2015. For example, to change the care type of patients receiving mental health care, Queensland (in 2015–16) and New South Wales (in 2016–17) discharged and readmitted patients, causing the rise in separations and patient days counted in those years. The rise in patient days is substantially impacted by long stay mental health patients, who can individually account for hundreds or thousands of days. The subsequent decline in patient days seen in 2017–18 is impacted by days accrued before the change in care type being counted in an earlier year.

Over the past decade (2007–08 to 2017–18) the number of mental health related patient days has increased by an average of 1.6% per year, which compares to an average of 0.9% per year for non-mental health related patient days. Over the past decade the number of procedures associated with overnight mental health separations increased by 8.7% per year on average, which compares to 3.2% for procedures associates with non-mental health separations.

The average length of stay for overnight mental health related separations was 13.6 days in 2017–18, which contrasts with 4.8 days for non-mental health related separations. Despite recent fluctuations, the average length of stay for overnight mental health separations has consistently been around 3 times that of non-mental health separations across the time span from 2006–07 to 2017–18.

Specialised overnight admitted patient mental health care

Service provision

Specialised overnight admitted patient mental health care (also referred to as specialised psychiatric care) takes place within a designated psychiatric ward/unit, which is staffed by health professionals with specialist mental health qualifications or training and have as their principal function the treatment and care of patients affected by mental illness.

States and territories

In 2017–18, there were 165,452 overnight admitted mental health-related separations with specialised psychiatric care; equivalent to a national rate of 66.8 per 10,000 population.

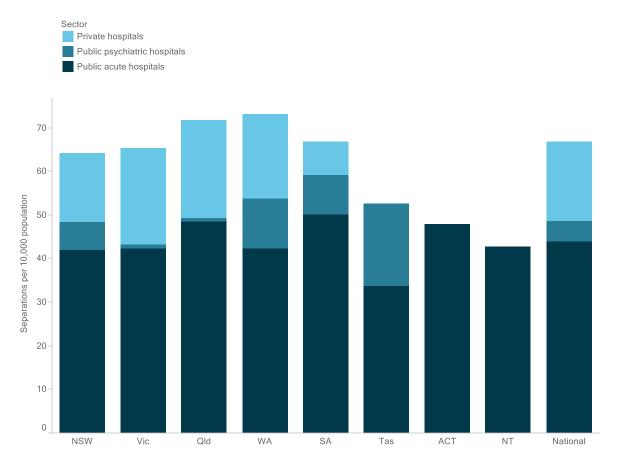
For all states and territories, the rate of overnight mental health-related separations with specialised psychiatric care was higher for public acute hospitals than other hospital types. South Australia had the highest rate of public acute hospital separations (50.1 per 10,000 population) and Tasmania the lowest (33.7) (Figure ON.1).

The rate of overnight mental health-related separations in public psychiatric hospitals was highest for Tasmania (18.9 per 10,000 population) and lowest for Queensland and Victoria (0.6 and 0.8 respectively). The Northern Territory and Australian Capital Territory do not have any public psychiatric hospitals.

Private hospital figures are not published for Tasmania, the Australian Capital Territory, or the Northern Territory. Among other jurisdictions, the rate of overnight mental health-related separations in private hospitals was highest for Queensland and Victoria (22.4 and 22.1 per 10,000 population respectively) and lowest for South Australia (7.6).

For public acute hospitals, there were 657.9 patient days per 10,000 population for overnight mental health-related separations with specialised psychiatric care in 2017-18. The Australian Capital Territory and New South Wales had the highest rates of public acute hospital patient days (748.7 and 727.1 per 10,000 population respectively) and Tasmania the lowest (455.7). For states with public psychiatric hospitals, the rates ranged from 471.7 patient days per 10,000 population in Tasmania to 77.8 in Victoria. Among jurisdictions for which private hospital figures are published, Queensland reported the highest rate of patient days (475.6 per 10,000 population), whilst South Australia reported the lowest rate (134.1).

Figure ON.1: Overnight mental health-related separations with specialised psychiatric care, state and territory, by hospital type, 2017-18



Source: National Hospital Morbidity Database; Table ON.4.

Notes:

1. The Northern Territory and Australian Capital Territory do not have any public psychiatric hospitals.

2. Private hospital figures for Tasmania, the Australian Capital Territory and the Northern Territory are not published for confidentiality reasons. www.aihw.gov.au/mhsa

Source data: Overnight admitted mental health-related care Table ON.4 (685KB XLS).

In 2017–18, the national average length of stay for overnight mental health-related separations in *public acute hospitals* was 15.0 days, which is an 18.0% reduction from 2016–17. This is the shortest average length of stay reported in the period analysed (2006–07 to 2017–18). New South Wales had the longest average length of stay (17.3 days) and the South Australia the shortest (12.0 days). The average length of stay in *public psychiatric hospitals* ranged from 24.9 days in Tasmania to 155.9 days in Queensland.

For public hospitals in 2017–18, the majority (91.4%) of overnight mental health-related separations with specialised psychiatric care had a funding source of Public patient (e.g. the health service budget or reciprocal health care agreement), followed by Private health insurance (6.3%). While data are available on the principal source of funding for a separation, it should be noted that a separation may be funded by more than one funding source and information on additional funding sources is not available. For private hospitals, the majority (87.6%) of their separations had a funding source of Private health insurance.

In 2017–18, the most common mode of separation for overnight mental health-related separations in both public (83.5%) and private (94.7%) hospitals was discharge to 'home', which includes discharge to usual residence/own accommodation/welfare institution (including prisons, hostels and group homes providing primarily welfare services). Most of the remaining separations were either transfers to other facilities or statistical discharges (changes in care type, or discharges from leave). For public hospitals, the proportion of discharges to home ranged from 87.5% for the Australian Capital Territory to 77.3% for South Australia.

Note that information on the place to which a patient was discharged or transferred may not be available for some separations.

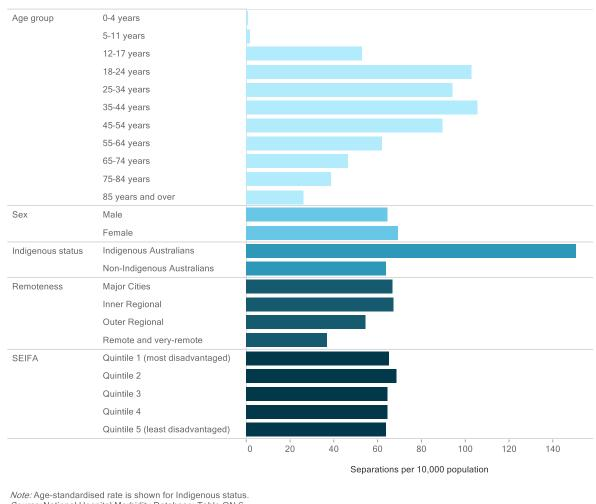
Patient characteristics

Patient demographics

In 2017–18, the rate of overnight mental health-related separations with specialised psychiatric care was highest for patients aged 35–44 years and lowest for those aged 0-4 years (105.4 and 0.7 per 10,000 population respectively) (Figure ON.2). Overall, the separation rate was higher for females than males (69.2 and 64.3 per 10,000 population respectively), but there is variation across individual age groups.

Over the past 12 years analysed (2006–07 to 2017–18), several notable changes have emerged in the age and sex profile of overnight mental health separations *with* specialised care. These are detailed in the next section, but the most substantial long term change in separation rate was seen for females aged 12–17 years, which doubled between 2006–07 and 2017–18. The largest difference between sexes was also observed for this age group, with females having more than double the rate of separations as males.

Figure ON.2: Overnight mental health-related separations with specialised psychiatric care, by demographic variable, 2017-18



Source: National Hospital Morbidity Database; Table ON.6.

www.aihw.gov.au/mhsa

Source data: Overnight admitted mental health-related care Table ON.6 (685KB XLS)

There were 10,505 overnight mental health separations with specialised psychiatric care for Aboriginal and Torres Strait Islander people in 2017–18, which is 138.0 per 10,000 population, which compares to 63.2 per 10,000 population for other patients. Rates standardised on the 2001 age profile were 150.6 and 63.7 per 10,000 population respectively, so the standardised rate for Indigenous people was 2.4 times that of other patients. Those patients living in Major Cities and Inner regional areas had the highest rates of overnight mental health-related separations with specialised psychiatric care in

2017–18 (66.8 and 67.1 per 10,000 population respectively), whilst those living in *Remote and Very remote* areas had the lowest (36.9).

Mental health related hospital separations with specialised psychiatric care were broadly similar across socioeconomic quintiles, ranging between 63.6 per 10,000 population for *quintile 5* (least disadvantaged) and 68.5 per 10,000 population for *quintile 2* (second most disadvantaged).

Changes over time

For each year examined, and for each sex, the age profile of overnight mental health separations with specialised care per population had a similar broad pattern of being very low for younger children (age groups 0–4 years and 5–11 years), increasing to a peak for either younger adults and decreasing to relatively moderate rates for older adults. While this broad description applies across the time period studied, and to both males and females, several noteworthy changes have evolved over time.

Separation rates for people aged 12–17 years have increased substantially during the time period examined, especially for females. In 2017–18 the separation rates for males and females in this age range were 31.9 and 74.8 per 10,000 population respectively, which are 74.2% and 101% increases on 2006–07 rates.

For male and female populations aged 18–24 years the reported separation rates have also increased over time. In 2006–07 male and female populations had relatively similar rates (73.4 and 70.7 per 10,000 population respectively), however a substantial difference has emerged over time, with 2017–18 separation rates being 92.1 and 113.5 for males and females respectively. These are 25.5% and 60.5% increases from 2006–07, resulting in the female separation rate being 1.2 times the male separation rate in 2017–18.

For the age range 35–44 years, male and female separation rates in 2017–18 were 111.7 and 99.2 per 10,000 population respectively, which are 35.2% and 22.5% higher than 2006–07 rates. Male and female rates tended to be similar for most of the earlier part of 12 years analysed, but a difference has emerged in recent years, with the males having a 13% to 15% higher rate than females over the past 3 reporting periods.

For populations aged 75–84 years, and 85 years and over, separation rates have tended to decrease substantially over the time period analysed. However, rates of separations without specialised psychiatric care have increased over time in this age group.

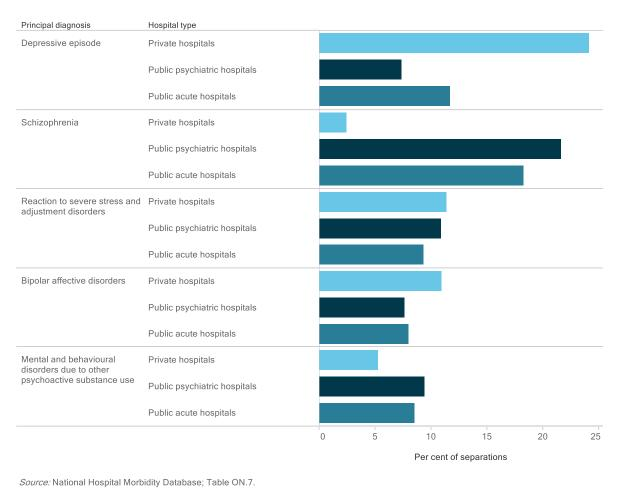
Principal diagnosis

The most frequently reported principal diagnoses in 2017–18 for an overnight mental health-related separation with specialised psychiatric care were *Depressive episode*

(ICD-10-AM code: F32) (14.8%) followed by *Schizophrenia* (F20) (14.1%), and *Reaction to severe stress and adjustment disorders* (F43) (10.0%).

The profile of diagnoses varies with hospital type. For example, about 1 in 5 separations in public acute hospitals and public psychiatric hospitals had a principal diagnosis of *Schizophrenia* (F20) (18.3% and 21.6% respectively), compared with about 1 in 40 for private hospitals (2.4%). About 1 in 4 (24.1%) separations with specialised psychiatric care in private hospitals had a principal diagnosis of *Depressive episode* (F32), compared with 11.7% and 7.4% for public acute and public psychiatric hospitals respectively (Figure ON.3).

Figure ON.3: Proportion of overnight mental health-related separations with specialised psychiatric care, for 5 commonly reported principal diagnoses, by hospital type, 2017-18



www.aihw.gov.au/mhsa

Source data: Overnight admitted mental health-related care Table ON.7 (685KB XLS)

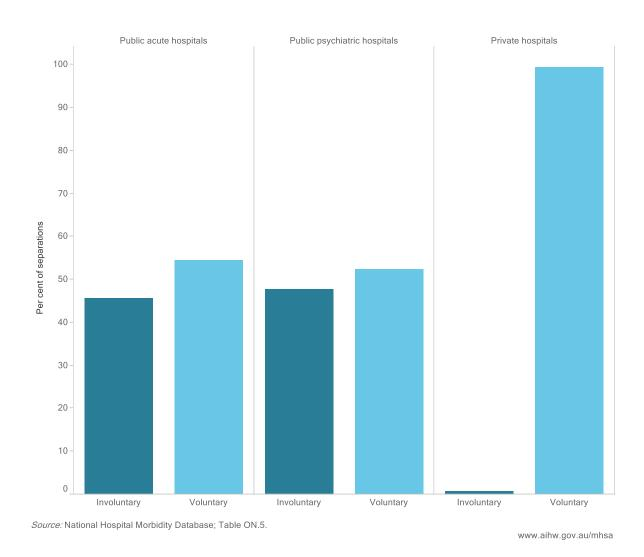
Mental health legal status

Mental health legal status refers to whether or not a person was treated in hospital involuntarily under the relevant state or territory mental health legislation. In 2017–18, about 90% of overnight mental health-related separations with specialised psychiatric care had a reported legal status, of these, more than a third (36.3%) were 'Involuntary', which is a 0.3 percentage point decline from the percentage reported in 2016–17, and a

3 percentage point decline from the percentage reported in 2015–16. Nearly all involuntary separations (99.6%) occurred in public hospitals.

The proportions of involuntary separations were similar between Public Acute and Public psychiatric hospitals, at 45.6% and 47.7% respectively (Figure ON.4). Private hospitals reported few involuntary separations with specialised psychiatric care (0.7%), although a large number of private hospital separations did not have a mental health legal status recorded (31.2%).

Figure ON.4: Proportion of overnight mental health-related separations with specialised psychiatric care, by mental health legal status and hospital type, 2017-18



Source data: Overnight admitted mental health-related care Table ON.5 (685KB XLS)

Procedures

The most frequently reported procedure block for overnight mental health-related separations with specialised psychiatric care in 2017–18 was *Generalised allied health interventions* (43.6% of procedures, and associated with 54.2% of separations). Of these allied health interventions, procedures provided by *Social work* were the most common (28.1% of allied health interventions), followed by *Occupational therapy* (18.6%) and *Psychology* (17.2%). The second most frequently reported procedure block was *Cerebral anaesthesia* (12.2% of procedures and associated with 5.4% of separations). *Cerebral anaesthesia* is most likely associated with the administration of electroconvulsive therapy

(ECT), the third most frequently reported procedure block, and a form of treatment for depression, which was the most common principal diagnosis for separations with specialised psychiatric care.

Non-specialised admitted patient mental health care

Service provision

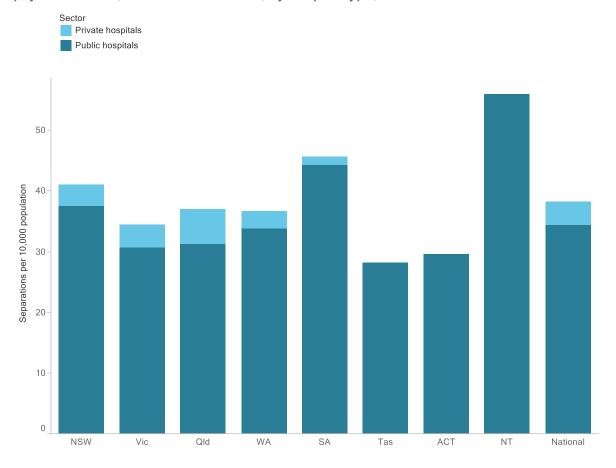
Non-specialised admitted patient mental health care takes place outside a designated psychiatric unit but for which the principal diagnosis is considered to be mental health-related. A list of mental health-related principal diagnoses is available in the technical information section. Data for public acute and public psychiatric hospitals are combined in this section, as there were very few separations without specialised psychiatric care in public psychiatric hospitals in 2017–18.

States and territories

In 2017–18, the national rate of public hospital mental health-related separations without specialised psychiatric care was 34.5 per 10,000 population. The rate ranged between 28.2 and 56.0 for individual jurisdictions, with Tasmania and the Australian Capital Territory reporting rates below 30 and only the Northern territory reporting a rate above 50 (Figure ON.5).

The rate of mental health-related separations without specialised psychiatric care in private hospitals for the Australian Capital Territory, Tasmania, and the Northern Territory are not published for confidentiality reasons. In all other reported jurisdictions, the rates were less than 6 separations per 10,000 population (Figure ON.5).

Figure ON.5: Overnight mental health-related separations without specialised psychiatric care, states and territories, by hospital type, 2017-18



Source: National Hospital Morbidity Database; Table ON.4.

Notes:

1. The Northern Territory and Australian Capital Territory do not have any public psychiatric hospitals.

2. Private hospital figures for Tasmania, the Australian Capital Territory and the Northern Territory are not published for confidentiality reasons. www.aihw.gov.au/mhsa

Source data: Overnight admitted mental health-related care Table ON.4 (685KB XLS).

For public hospitals in 2017–18, the majority (83.8%) of overnight mental health-related separations without specialised psychiatric care had a funding source of Public patient (e.g. health service budget or reciprocal health care agreement). This ranged from 97.4% for the Northern Territory to 78.4% for New South Wales. For private hospitals, the majority (83.1%) of these separations had a funding source of Private health insurance.

In 2017–18 the most common mode of separations for overnight mental health-related separations without specialised psychiatric care in both public (65.7%) and private (84.7%) hospitals was discharge to 'home', which includes discharge to usual residence/own accommodation/welfare institution (including prisons, hostels and group homes providing primarily welfare services). Most of the remaining separations were

either transfers to other facilities (16.4%), or statistical discharges (11.8%). A small portion were patients leaving against medical advice (3.7%) or deaths (1.2%).

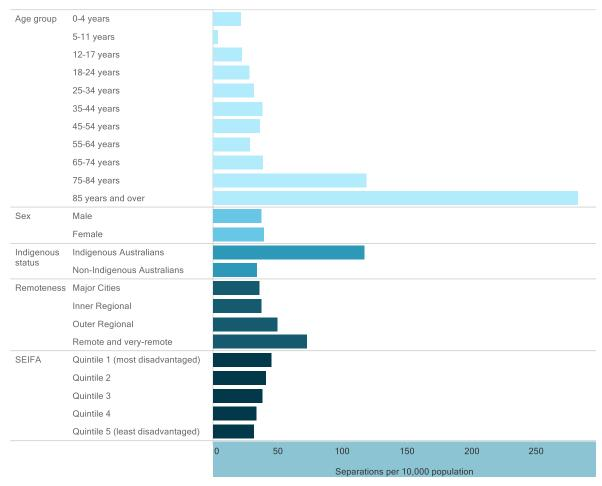
For public hospitals the proportion discharged to home ranged between 62.2% in New South Wales and over 72% in Tasmania and the Australian Capital Territory.

Patient characteristics

Patient demographics

In 2017–18, the highest rate of overnight mental health-related separations without specialised psychiatric care was for patients aged 85 and older (281.8 per 10,000 population) and the lowest for those aged 5–11 (3.2). The separation rate was slightly higher for females than males (39.1 and 37.4 per 10,000 population respectively) (Figure ON.6), but there is variation across individual age groups. Females had higher rates for age groups 12–17 years, 18–24 years, and 25–34 years, while males had higher rates for all other age groups.

Figure ON.6: Overnight mental health-related separations without specialised psychiatric care, by demographic variable, 2017-18



Note: Age-standardised rate is shown for Indigenous status. Source: National Hospital Morbidity Database; Table ON.6.

www.aihw.gov.au/mhsa

Source data: Overnight admitted mental health-related care Table ON.6 (685KB XLS).

There were 6,937 overnight mental health separations without specialised psychiatric care for Aboriginal and Torres Strait Islander people in 2017–18, which is 91.1 per 10,000 population, which compares to 36.3 per 10,000 population for other patients. Rates standardised on the 2001 age profile were 116.6 and 33.9 per 10,000 population respectively, so the standardised rate for Indigenous people was 3.4 times that of other patients.

People living in *Remote and very remote* areas had a higher rate of overnight mental health-related separations without specialised psychiatric care than those in *Major cities* in 2017–18 (72.2 and 35.3 per 10,000 population respectively).

People living in the most disadvantaged socioeconomic quintile had 44.7 per 10,000 people those living in the least disadvantaged quintile had 31.6 per 10,000 people.

Changes over time

For each year examined, and for each sex, the age profile of overnight mental health separations without specialised care per population had a similar broad pattern of being relatively low for most age groups (with the lowest rate for age group 5–11 years), and relatively high for older adults (75–84 years, and 85+ years). As for separations *with* specialised psychiatric care, the largest difference between sexes for separations *without* specialised psychiatric care also occurred for the age group 12–17 years, with females having almost three times the rate of separations as males.

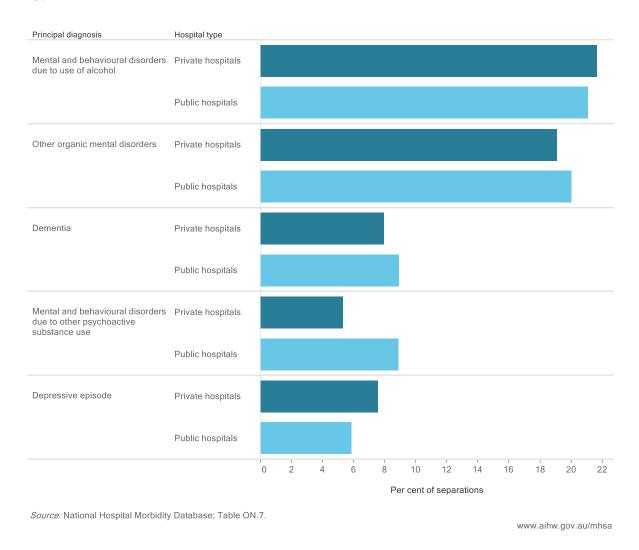
In the most recent reporting period (2017–18) the rates for 75–84 year old males and females were 129.2 and 109.5 per 10,000 population respectively, which are 50.5% and -37.1% increases on rates reported for the earliest reporting period analysed (2006–07). These increases have evolved quite consistently across the period analysed, with most year-on-year changes being increases. For this age group, males have consistently had a higher rate than the female population, and this difference was largest in the most recent reporting period (about 18% higher).

In the most recent reporting period (2017–18) the rates for 85+ year old males and females were 305.3 and 267.4 per 10,000 population respectively, which are 72.8% and -75.1% increases on rates reported for the earliest reporting period analysed (2006–07). For this age group, males have consistently had a higher rate than the female population (between 14% and 23% higher). The contrast with the rates for overnight mental health separations with specialised care should be noted for this age group.

Principal diagnosis

In 2017–18, the most frequently reported principal diagnosis for overnight mental health-related separations without specialised psychiatric care were *Mental and behavioural disorders due to use of alcohol* (ICD-10-AM code F10) (21.1% in public hospitals and 21.7% in private hospitals), followed by *Other organic mental disorders* (20.0% in public and 19.1% in private hospitals) (Figure ON.7).

Figure ON.7: Proportion of overnight mental health-related separations without specialised psychiatric care, for 5 commonly reported principal diagnoses, by hospital type, 2017-18



Source data: Overnight admitted patient mental health-related care Table ON.7 (685KB XLS).

Procedures

Almost two-thirds (65.7%) of overnight mental health-related separations *without* specialised psychiatric care recorded at least 1 procedure in 2017–18. The most frequently reported procedure block was *Generalised allied health intervention*, which was recorded for just over half of separations without specialised psychiatric care (50.6%). The most frequent *Allied health interventions* were *Social work* (22.6% of allied health procedures), followed by *Physiotherapy* (22.1%) and *Occupational therapy* (16.9%).

The next most frequently reported procedure block was *Alcohol and drug rehabilitation* and *detoxification*, which was recorded for 9.7% of overnight separations without specialised psychiatric care.

Regional reporting

Information on overnight mental health-related separations is reportable at smaller geographic areas than state and territory boundaries. Sub-jurisdictional reporting provides the opportunity to consider differences within the jurisdictions boundary. For the analysis presented here, the geographical area is based on the usual residence of the patient rather than the geographical location of the hospital. There are 2 types of geographical areas which are reported here:

- Primary Health Network (PHN) areas 31 geographic areas covering Australia, with boundaries defined by the Australian Government Department of Health.
- Statistical Areas Level 3 (SA3s) 336 geographic areas covering Australia, with boundaries defined by the Australian Bureau of Statistics.

In 2017–18, the national rate of mental health-related separations both with and without specialised psychiatric care was 105 per 10,000 population. At the PHN level, *Western Queensland* had the highest rate (126.6 per 10,000 population) and the *Australian Capital Territory* the lowest (83.8 per 10,000 population).

The observed variability in hospitalisation rates between geographical areas may be due to a range of factors including the proportion of the population in an area with a diagnosable mental illness who are admitted to hospital, availability of community-based services and variability in approaches to planning and delivering mental health support services across and within states and territories.

Data source

National Hospital Morbidity Database

The National Hospital Morbidity Database (NHMD) is a compilation of episode-level records from admitted patient morbidity data collections in Australian hospitals. It includes demographic, administrative and length of stay data for each hospital separation. Clinical information such as diagnoses, procedures undergone and external causes of injury and poisoning are also recorded. For further details on the scope and quality of data in the NHMD, refer to the data quality statement from Admitted patient care: Australian Hospital Statistics 2017–18.

Further information on admitted patient care for the 2017–18 reporting period can be found in the report *Admitted patient care 2017–18: Australian hospital statistics* (AIHW 2019). The 2017–18 collection contains data for hospital separations that occurred between 1 July 2017 and 30 June 2018. Admitted patient episodes of care/separations that began before 1 July 2017 are included if the separation date fell within the collection period (2017–18). A record is generated for each separation rather than each patient. Therefore, those patients who separated from hospital more than once in the reference year have more than one record in the database.

Specialised mental health care is identified by the patient having 1 or more psychiatric care days recorded—that is, care was received in a specialised psychiatric unit or ward during that separation. In public acute hospitals, a 'specialised' episode of care or separation may comprise some psychiatric care days and some days in general care. An episode of care from a public psychiatric hospital is deemed to comprise psychiatric care days only and to be 'specialised', unless some care was given in a unit other than a psychiatric unit, such as a drug and alcohol unit.

Although there are national standards for data on admitted patient care, the results presented here may be affected by variations in admission and reporting practices between states and territories. Interpretation of the differences between states and territories therefore needs to be made with care. The principal diagnosis refers to the diagnosis established after observation by medical staff to be chiefly responsible for the patient's episode of admitted patient care. For 2017–18, diagnoses are classified according to the *International Statistical Classification of Diseases and Related Health Problems, 10th revision, Australian Modification* (ICD-10-AM 10th edition) (ACCD 2016). Further information on this is included in the technical information section.

For 2017–18, procedures are classified according to the *Australian Classification of Health Interventions*, 10th edition. Further information on this classification is included in the technical information section. More than one procedure can be reported for a separation and not all separations have a procedure reported.

References

AIHW (Australian Institute of Health and Welfare) 2019. Admitted patient care 2017–18: Australian hospital statistics. Health services series no. 90. Cat. no. HSE 225. Canberra: AIHW.

ACCD (Australian Consortium for Classification Development) 2016. The international statistical classification of diseases and related health problems, 10th revision, Australian modification (ICD-10-AM), Australian Classification of Health Interventions (ACHI) and Australian Coding Standards (ACS), 10th edn. Sydney: University of Sydney.

Key Concepts

Key Concept	Description
Average length of	Average length of stay is the average number of patient days for
stay	admitted patient separations.
Care type	The care type defines the overall nature of a clinical service provided
	to an admitted patient during an episode of care (admitted care), or
	the type of service provided by the hospital for boarders or
	posthumous organ procurement (other care).
Mental health	A separation is classified as mental health-related for the purposes
related	of this report if:
	 it had a mental health-related principal diagnosis, which, for admitted patient care in this report, is defined as a principal diagnosis that is either:
	 a diagnosis that falls within the section on Mental and behavioural disorders (Chapter 5) in the International Statistical Classification of Diseases and Related Health Problems, 10th revision, Australian Modification (ICD-10-AM) (codes F00–F99), or
	 a number of other selected diagnoses (see the technical information for a full list of applicable diagnoses), and/or
	• it included any specialised psychiatric care.
Overnight admitted	For this report overnight admitted patient separations refers to
patient care	those separations when a patient undergoes a hospital's formal
	admission process, completes an episode of care, is in hospital for
	more than one day and 'separates' from the hospital. Same-day
	separations are reported separately in the Admitted patient care – same-day care section of this report.

Patient day

Patient day means the occupancy of a hospital bed (or chair in the case of some same day patients) by an admitted patient for all or part of a day. The length of stay for an overnight patient is calculated by subtracting the date the patient was admitted from the date of separation and deducting days the patient was on leave. A same-day patient is allocated a length of stay of 1 day. Patient day statistics can be used to provide information on hospital activity that, unlike separation statistics, account for differences in length of stay. The patient day data presented in this report include days within hospital stays that occurred before 1 July provided that the separation from hospital occurred during the relevant reporting period (that is, the financial year period). This has little or no impact in private and public acute hospitals, where separations are relatively brief, throughput is relatively high and the patient days that occurred in the previous year are expected to be approximately balanced by the patient days not included in the counts because they are associated with patients yet to separate from the hospital and therefore yet to be reported. However, some public psychiatric hospitals provide very long stays for a small number of patients and, as a result, would have comparatively large numbers of patient days recorded that occurred before the relevant reporting period and may not be balanced by patient days associated with patients yet to separate from the hospital.

Principal diagnosis

The principal diagnosis is the diagnosis established after study to be chiefly responsible for occasioning the patient's episode of admitted patient care.

Procedure

Procedure refers to a clinical intervention that is surgical in nature, carries an anaesthetic risk, requires specialised training and/or requires special facilities or services available only in an acute care setting. Procedures therefore encompass surgical procedures and non-surgical investigative and therapeutic procedures, such as X-rays. Patient support interventions that are neither investigative nor therapeutic (such as anaesthesia) are also included.

Procedures are grouped together in blocks (**Procedure blocks**) based on the area of the body, health professional or intervention involved.

Psychiatric care days Psychiatric care days are the number of days or part days the person received care as an admitted patient in a designated psychiatric unit or ward.

Separation

Separation is the term used to refer to the episode of admitted patient care, which can be a total hospital stay (from admission to discharge, transfer or death) or a portion of a hospital stay beginning or ending in a change of type of care (for example, from acute care to rehabilitation). 'Separation' also means the process by which an admitted patient completes an episode of care by being discharged, dying, transferring to another hospital or changing type of care. Each record includes information on patient length of stay. A same-day separation occurs when a patient is admitted and separated from the hospital on the same date. An overnight separation occurs when a patient is admitted to and separated from the hospital on different dates. The numbers of separations and patient days can be a less reliable measure of the activity for establishments such as public psychiatric hospitals, and for patients receiving care other than acute care, for which more variable lengths of stay are reported.

Specialised psychiatric care

A separation is classified as having **specialised psychiatric care** if the patient was reported as having one or more days in a specialised psychiatric unit or ward.

Without specialised psychiatric care

A separation is classified as without specialised psychiatric care if the patient did not receive any days of care in a specialised psychiatric unit or ward. Despite this, these separations are classified as mental health related because the reported principal diagnosis for the separation is either one that falls within the Mental and behavioural disorders chapter (Chapter 5) in the ICD-10-AM classification (codes F00-F99) or is one of a number of other selected diagnoses (technical information).